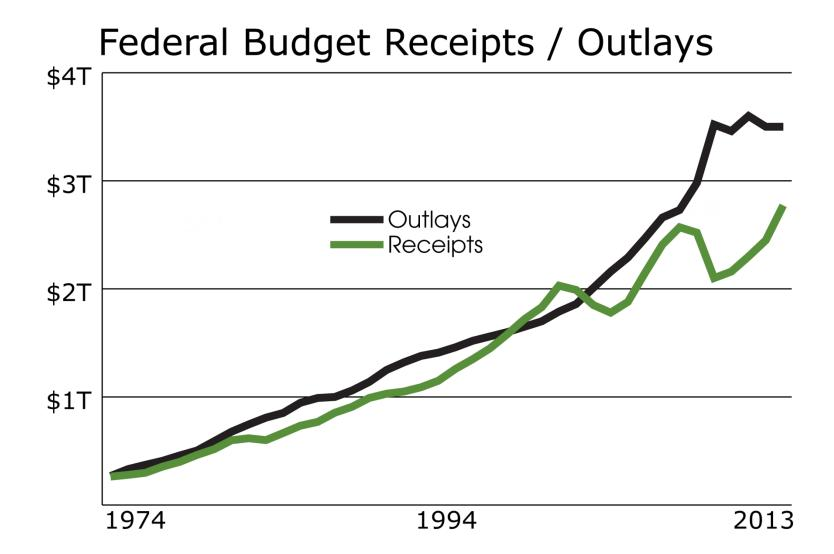
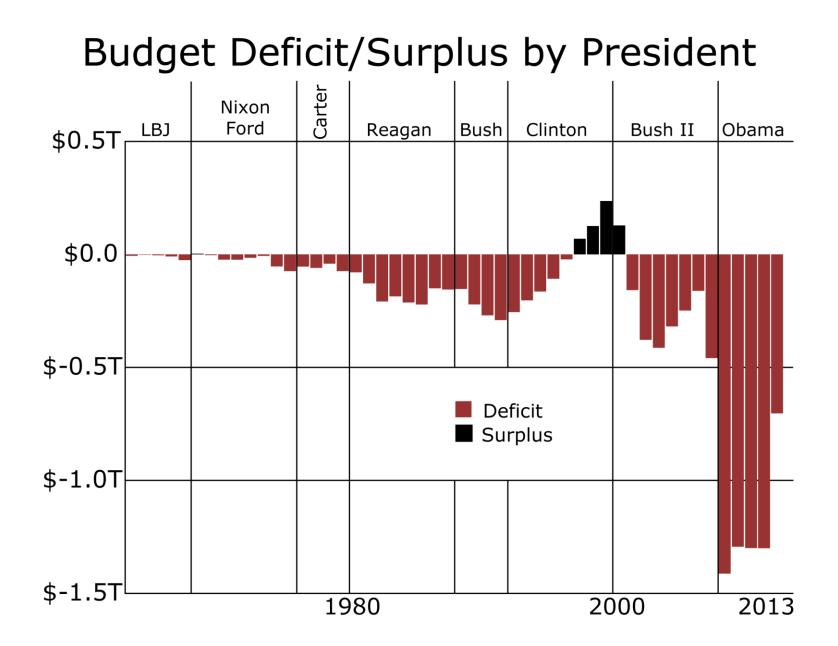
SAAESD Spring Meeting April 1, 2014

Current Fiscal Landscape

- Budget deficits still matter (but not as much)
- Why do they matter. . .





Where are we today?

- In the last six months we have seen showdowns over raising the debt ceiling
- Struggle over the FY 2014 appropriations process
- Government shutdown in October
- The 113th Congress passed under 60 bills-the least productive of any Congress since 1947
 - Is that positive or negative?

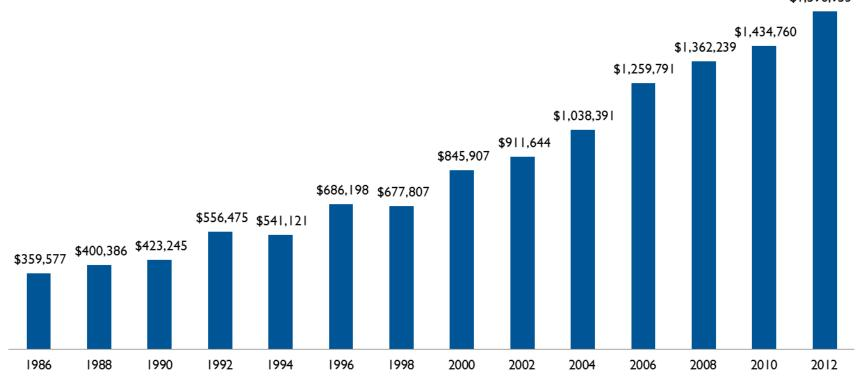
Congress buffeted by Partisan Politics

- Americans are divided
- Outside groups exert oversize influence
- Moderates (and some not so moderate) attacked by the far right and the far left
- Congressional races more expensive than ever
 - House races average \$1.5 million
 - Senate races average multiple millions

On Average, House Winners Raised Over \$1.5 Million In

2012

Average Amount Raised by Congressional Winners



\$1,596,953

Analysis

•House campaign winners raised over four times the amount of funds in 2012 as they did in 1986

•While money alone does not guarantee a candidates' success, fundraising often serves as the "ante" necessary to enter the political game those candidates who fall behind their opponents in fundraising may also fail to gain a means of support

Source: Norm Ornstein and Thomas Mann, Brookings/AEI Vital Statistics on Congress, Chapter 3.

2010 – 2014: Partisan Gridlock President Obama vs. Republican House

- Currently, over 45% of Congressional members are new since 2008
 - Many have never seen "regular order" legislative process
- Banning earmarks, complicates appropriations process
- Budget Control Act and Supercommittee
- Impacts of Sequester

Current Fiscal/Political Landscape

- Bipartisan Budget Act of 2013 provides "breathing room"
 - FY 2015 congressional budget ceiling already set? Senate says yes, but House...?
 - Return to "regular order" appropriations process?

Beginning of return to normal order?

- October shutdown: Republicans react against outside conservative groups
- FY 2014 Omnibus: a sign of hope
- Passage of 5-year Farm Bill

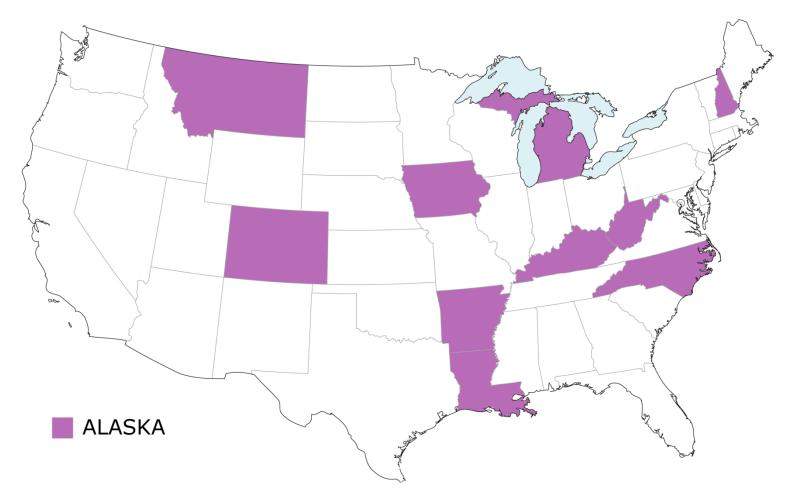


FY 2015 President's Budget

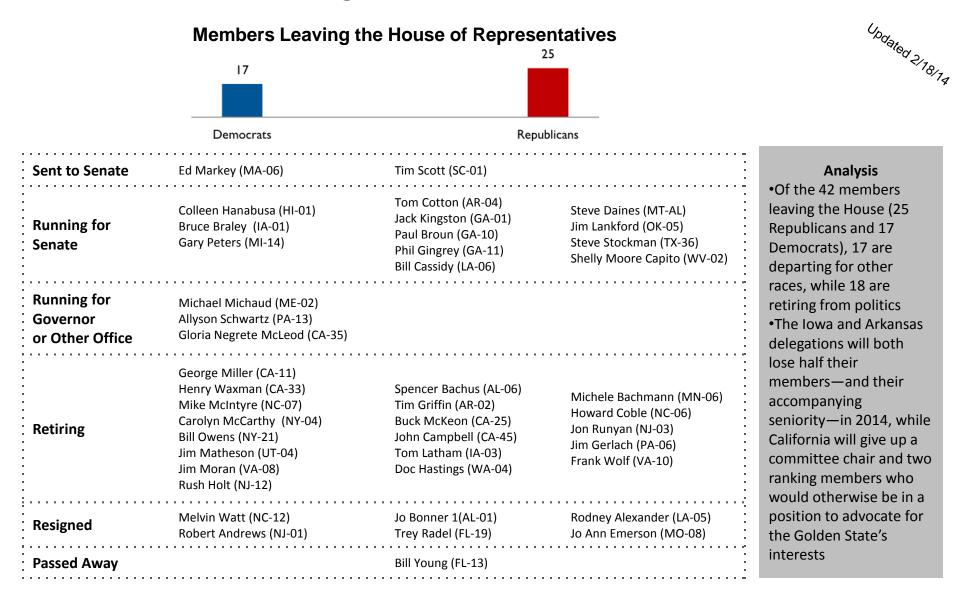
- Murray-Ryan budget deal set FY15 discretionary budget cap at\$1.014 trillion, slightly above the FY14 top-line of \$1.012 trillion
- President's budget request released on March 4
 - Includes new research initiatives—realistic?
- Appropriations Chairs Mikulski and Rogers want to begin process early
 - Markups in April-May-June, aiming to finish bills before end of fiscal year and November mid-terms

2014 Election Outlook

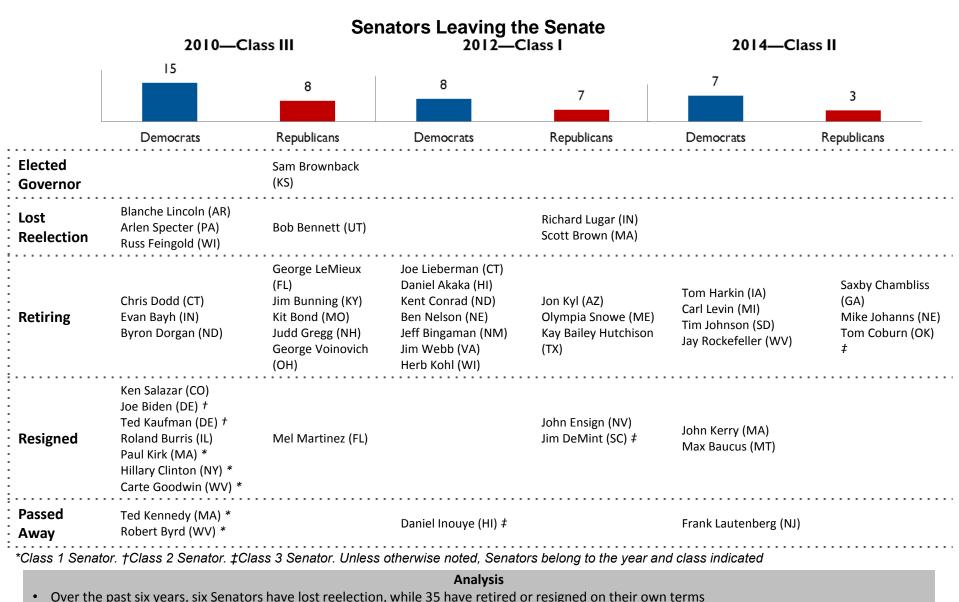
States with Key Senate Elections



Members Leaving House For Other Offices, Retirement



Source: The Cook Political Report; Roll Call Casualty List 2014.



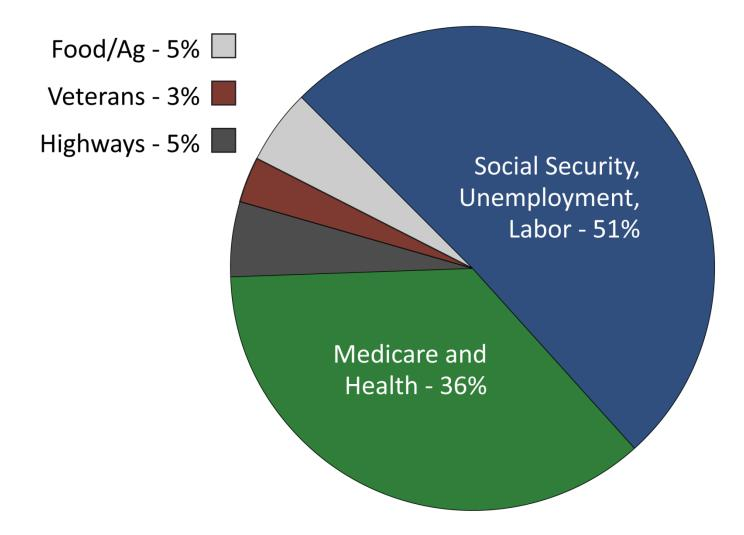
In Recent Years, Most Senators Have Left on Own Terms

Source: Roll Call Casualty List 2014, 2012, and 2010

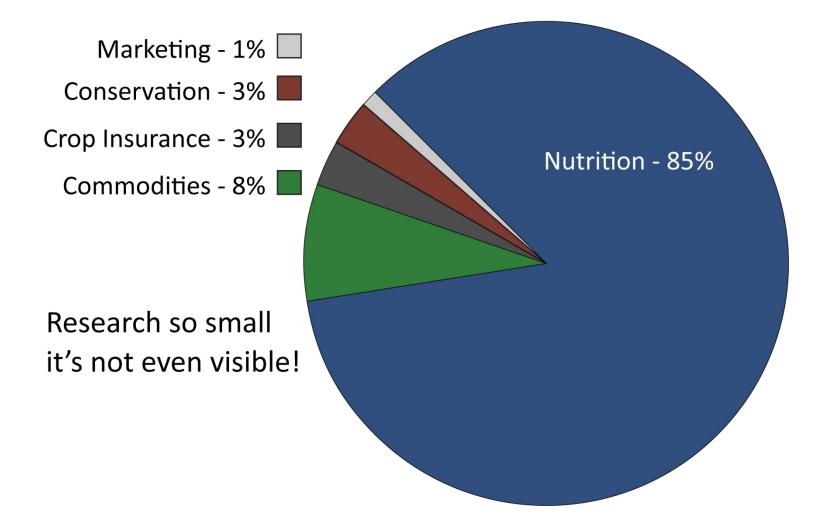
Basic Ag Budget Facts

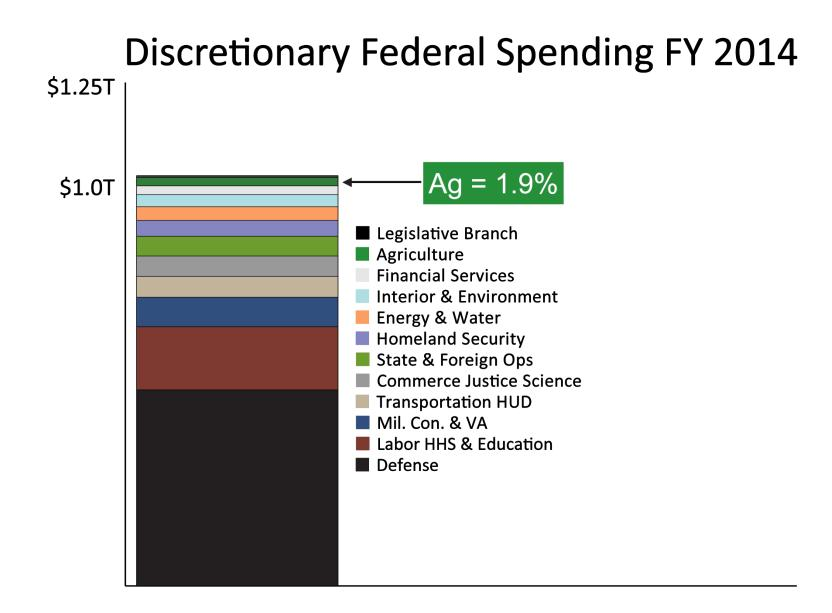
We are not the problem!

Mandatory Federal Outlays FY 2014

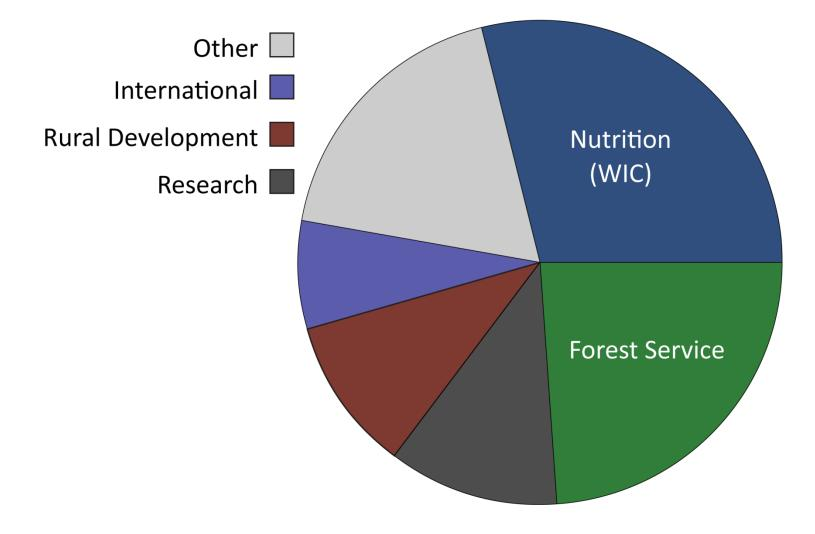


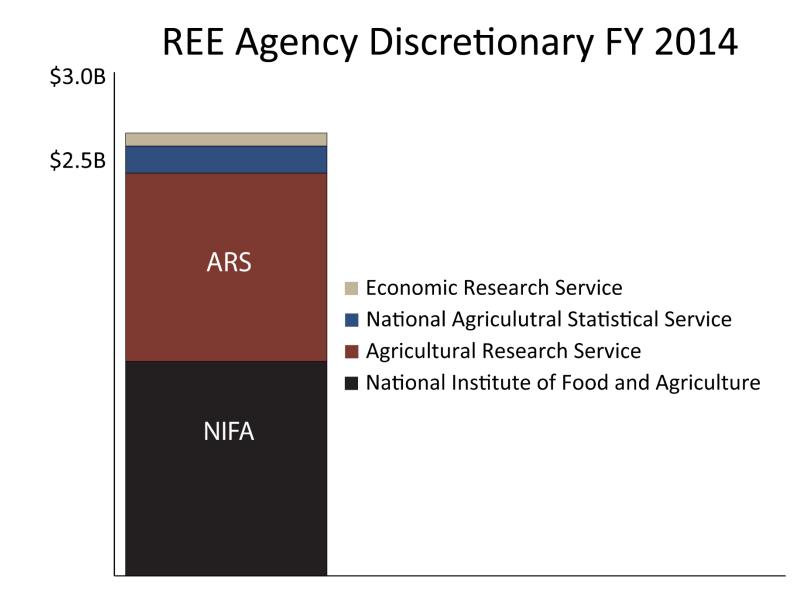
Mandatory USDA Outlays FY 2014






Discretionary USDA Spending FY 2014





FY 2015 Requests



SAAESD Spring Meeting April 1, 2014

BAC Standard Approach

- Final NIFA priorities set after President's Budget released
- Ratified by Policy Board (PBD)
- Delivered to Hill by CARET-AHS
- Follow-up advocacy by Cornerstone and system

BAC Guiding Principles

- Focus on widely-beneficial programs (budget lines)
- Maintain year-to-year consistency
- Don't undercut President's Budget Request
- Most important: <u>Be realistic!</u>

Adjustments to Usual Process

- President's FY 2015 Budget Request contained many "new proposals"
- Adheres to Bipartisan Budget Act of 2013 (replaced sequestration) discretionary levels
- Creates new Innovation Institutes—\$25 million/institute/year for 5 years includes
 Pollination and Pollinator Health; National
 Network for Manufacturing Innovation; and
 Anti-Microbial resistance

Reality or Fantasyland?

- Creates \$56 billion Opportunity, Growth, and Security Initiative--offset with spending reductions (\$ Billions from Crop Insurance) and tax reform
- OGS Initiative increases REE funding \$277,220 million including \$197 M for Southeast Poultry Disease Research Laboratory, \$60 M for AFRI, and \$20 M for competitive Hatch and Evans-Allen

FY 2015 Overall

- Unlikely to have a larger allocation = unlikely to see increases unless funding is reallocated among programs
- Subcommittee allocations will be public next week when the full committee marks up MilCon/VA
- WIC is the driver in ag approps bill
- Other holes to fill this year--rural housing, water and waste and rural business programs

Outlook Cloudy or Worse (What/Where to cut?)

- AFRI--\$316M FY 14/BR \$325M FY 15 (\$360M)
- AHAD--\$4 M FY 14/BR \$0 (\$10M)
- Innovation Institutes—Why not raised during farm bill discussions?—AFRI appropriate?
- OGS Initiative--Chairman Rogers said the committee will not consider the initiative as it is over the FY 15 cap
- FFAR—CHIMP for \$200 M?

What a Difference a Year Makes

SAAESD Spring Meeting April 1, 2014

12 Months of Downs...

- January 2013 One year Farm Bill, no NIFA mandatory funds
- March 2013 sequestration hits
- April 2013 most NIFA programs cut by 8 percent

NIFA Funding FY 2006 to FY 2013 \$1.5B 1.331 1.142 1.107 \$1.0B \$Billions

2010

Mandatory Funds

2011

2012

2013

2006

2008

Appropriated Funds

2009

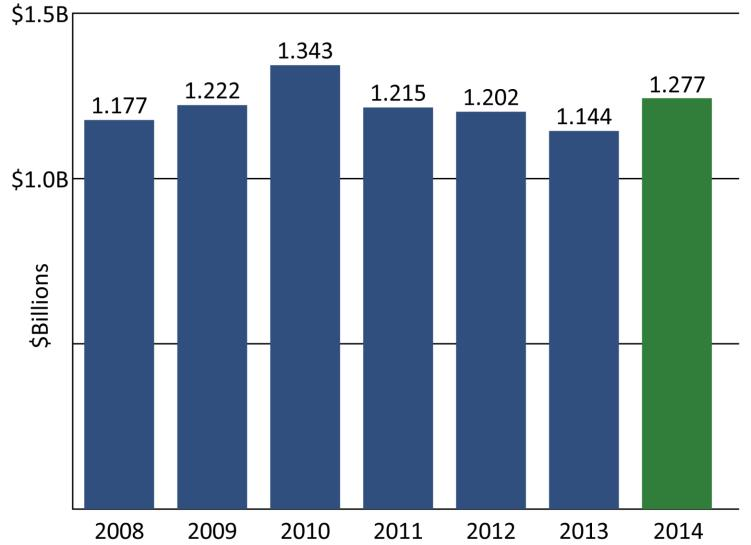
12 Months of Downs <u>and</u> Ups!

- December 2013 Bipartisan Budget Act
- January 2014 FY 2014 appropriations
- January 2014 New five-year Farm Bill

FY 2014 Appropriations Results

- Sequestration cuts restored
- Capacity lines up modestly (\$17M)
- AFRI up \$39.4M
- Pest management programs/lines consolidated

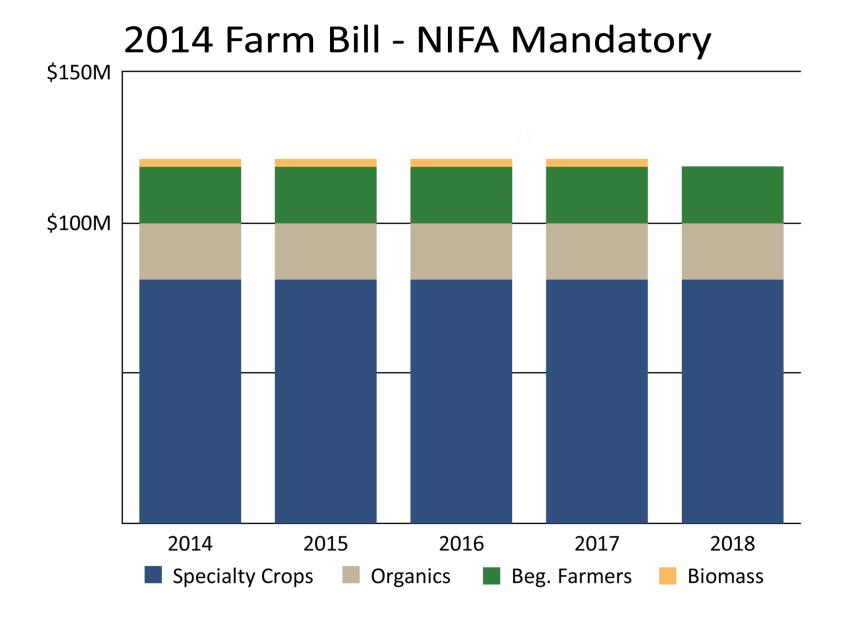
NIFA Topline Appropriation

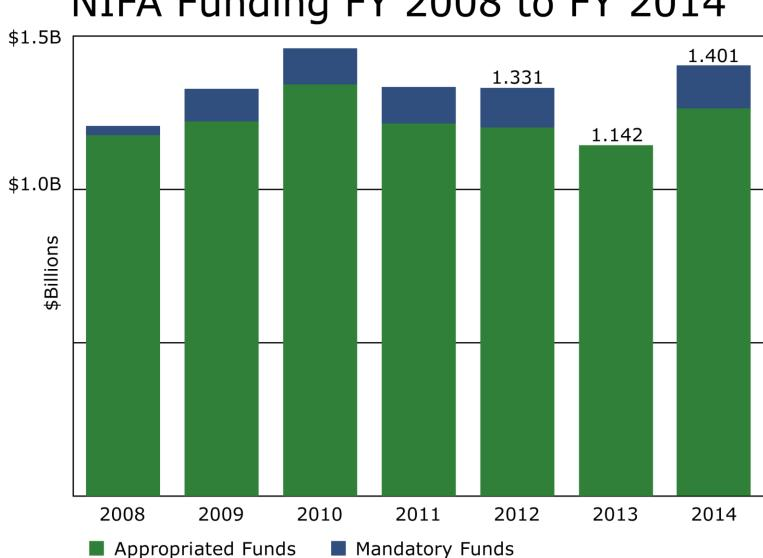


2014 Farm Bill Results

- Five-Year bill (FY 2014 to FY 2018)
- System's requests adopted
- New matching fund requirement
- Foundation for Food and Ag
- New 1890 Univ. (Central State)
- \$600 million in mandatory funds

SAAESD Spring Meeting April1, 2014





NIFA Funding FY 2008 to FY 2014

Repeating Our Success



SAAESD Spring Meeting April 1, 2014

FY 2015 NIFA Priorities

- AFRI: \$360,000 •
- Hatch: \$243,701
- McIntire-Stennis: \$33,961
- Evans-Allen:
 \$52,485

- Smith-Lever:
 \$300,000
- 1890 Extension:
 \$43,920
- 1994 R & E:
 \$6,247

CALL TO ACTION

- Deadline for FY 2015 Programmatic Appropriations Requests for House has passed (March 31)
- FY 2015 programmatic appropriations requests for the Senate are due by Friday, April 4.
- Use the updated AFRI document which reflects the modified request of \$360 million.

Contact offices

- Express gratitude for FY 2014 results
- Then move on to FY 2015 discussion

Appropriations Process

- Subcommittees entertain programmatic funding requests from Members
- Senate Letters/forms must be submitted by April 4, 2014

land-grant.org/guides.html

Key Ag Appropriations States

Three Members		Two Members		One Member	
CA	Sen. Feinstein	IA	Sen. Harkin	AL	Rep. Aderholt (C)
	Rep. Farr (RM)		Rep. Latham	AR	Sen. Pryor (C)
	Rep. Valadao	KS	Sen. Moran	СТ	Rep. DeLauro
		КЭ	Rep. Yoder	FL	Rep. Rooney
		ME	Sen. Collins	GA	Rep. Bishop
			Rep. Pingree	КҮ	Sen. McConnell
		MS	Sen. Cochran	MO	Sen. Blunt (RM)
			Rep. Nunnelee	MT	Sen. Tester
			NE	Rep. Fortenberry	
				ND	Sen. Hoeven
				NM	Sen. Udall
				OR	Sen. Merkley
				SD	Sen. Johnson

Construction / Mobilization

- Initial solicitation
- Call to action requests
- Acknowledgement and follow-up
- Progress reports

Questions?

SAAESD Spring Meeting April 1, 2014